CONTEXT OF PRODUCTION CONTROL IN **CONSTRUCTION**

Guilherme Henrich, Paul Tilley and Lauri Koskela

ABSTRACT

It is commonly accepted that production control systems should correspond to the context within which they are operating, i.e. the production situation. However, rarely is this context indicated or made explicit; for example, the boundary conditions or the range of validity of a particular production control method. Thus, it is the aim of this paper to analyze how the production context could more systematically be taken into account when determining which production control system to use.

Whilst it is acknowledged that contextual issues can be approached in a variety of ways, this is dependent on the perspective being considered (e.g. from a management hierarchy perspective, or a process stage perspective). This investigation looks at context from a process stage perspective and firstly considers the major production control approaches (such as CPM, Line-of-Balance, Last Planner System and Critical Chain) to determine their range of validity. Secondly, we endeavour to identify a typology of production control situations (ideal types), together with a suggestion for production control in each case. Finally, we attempt to deconstruct production control into its constituent elements and evaluate the alternative suggestions at this elemental level in relation to their contextual assumptions.

In the paper, all three approaches are discussed and illustrated, based on prior literature and field observations.

KEY WORDS

Production control, Methods, Typology, Decision functions.

INTRODUCTION

It is commonly accepted that any production conment. We shall then investigate the major productrol system should correspond to its context, i.e. tion control methods (such as CPM, Line-ofthe production situation (Chenhall, 2003). How- Balance, Last Planner System and Critical Chain) ever, rarely is the context indicated or made to determine their range of validity. Next, we shall explicit—for example, the boundary conditions or endeavour to identify a typology of production the range of validity of a particular production control situations (ideal types), together with sugcontrol method. Thus, it is the aim of this paper to gestions for production control in each case. We analyse how the production context could more shall also look at deconstructing production consystematically be taken into account when deter- trol into its constituent elements, and evaluate mining which production control system to use.

To do this, we shall firstly discuss the issue of context in a production management environalternative suggestions at this elemental level

¹ Civil Engineer, M.Sc., MBA, Ph.D. candidate, School of Construction and Property Management, University of Salford, Bridgewater Building, Salford, Greater Manchester, M7 1NU, UK, Phone +44 (0161) 2954143, FAX +44 (0161)2954587, g.henrich@pgr.salford.ac.uk

Research Fellow, M. Proj. Mgt., Ph.D. candidate, School of Construction and Property Management, University of Salford, Bridgewater Building, Salford, Greater Manchester, M7 1NU, UK, Phone +44 (0161) 2954143, FAX +44 (0161)2954587, p.a.tilley@salford.ac.uk

Professor, School of Construction and Property Management, University of Salford, Bridgewater Building, Salford, Greater Manchester, M7 1NU, UK, Phone +44 (0161) 2956378, FAX +44 (0161) 2954587, l.j.koskela@salford.ac.uk

sions are drawn from the preceding analysis.

WHAT IS CONTEXT IN PRODUCTION **MANAGEMENT?**

When considering the issue of context in production management, Chenhall (2003) stated:

"The identification of contextual variables potentially implicated in the design of effective MCS (management control systems), can be traced to the original structural contingency frameworks developed within organizational

Based on this theory, key variables have been confirmed as descriptors of fundamental generic elements of context. These contextual variables involve the external environment (uncertainty and risk), technology (traditional and contemporary), organizational structure, size, strategy national culture.

There are also opportunities for determining the feasibility of introducing context in construction in such areas as: project uncertainty, project complexity, the type of contract, production control methods, project typology, space availability on site, risk, technology, tasks interrelationship, decision-making, etc.

However, contextual issues can be approached in a variety of ways, with the approach dependent on the perspective being considered (eg. from a management hierarchy perspective, or a process stage perspective). If considering context from a management hierarchy perspective, this would expectedly relate to the differing levels and type of information required at each level of the management hierarchy to ensure efficiency, progress and control over different areas of the production process and how this may impact on the organisation's business outcomes as a whole.

Furthermore, considering production control in relation to the specific peculiarities and information needs of the various stages of the production process provides another way to consider context. As an example, a particular control mechanism that may be suitable at the start of a production process may be equally unsuitable at later stages of the same process. For a process to be efficient, it requires the correct control procedures to be in place at all stages. Both perspectives are considered valid and are considered in this paper.

THE RANGE OF VALIDITY OF MAJOR PRODUCTION CONTROL APPROACHES

tion management methods; the most common of

based on contextual assumptions. Finally, conclu- which are introduced and analyzed—regarding their range of validity—in the following sections.

CRITICAL PATH METHOD—CPM

Fundamentals

The Critical Path Method (CPM) basically developed as an extension of the Gantt/Bar chart, to determine mathematically, the sequence of activities that would need to be followed to allow the project to finish in the minimum time possible. First developed by DuPont and Remington Rand (UNIVAC) around 1957 (Kelley & Walker 1959), CPM networks not only included activity dependencies, but also provided each activity with a unique numerical identifier and an estimate of the activity's duration. Apart from determining which sequence of activities was 'critical' for the timely completion of a project, it was also possible to calculate the amount of 'float' that could be used before a delay to the start of a 'non-critical' activity impacted on the overall programmeconsidered to be very important on large and complicated projects. A variation of the CPM approach is the Programme Evaluation and Review Technique (PERT), which tries to allow for activity duration uncertainty, by using best, worst and most likely duration assessments to calculate each activity's approximate duration.

Whilst the majority of CPM networks are displayed in the Activity on Arrow (AoA) format, it is also possible to use the Activity on Node (AoN) or Precedence format to display a programme. However, the AoA method is often preferred due to the way the length of an activity is generally related to it duration on a project time scale.

Major benefits of using the CPM approach include providing a disciplined method for planning construction, showing the logic and construction methodology being used, showing the interdependencies between both critical and non critical activities and assessing the impact that various resource options might have on the project (Kelley & Walker 1959; Jaafari 1984).

Over the years, as CPM became more popular as a method of Project Management, the software that was developed to analyse the data has became more and more sophisticated, allowing for full project monitoring, activity splitting, resource levelling, cost control and variety of other functions to be included.

Range of validity in prior literature

There are different kinds and varieties of produc- However, over the years, CPM and the network approach have been criticised as being unsuitable for the effective management of construction projects. Peer (1974) cites the assumption of unlimtion (add or remove resources). On the other hand, ited resources, the fixed duration of independent some limitations have been identified when activities and a disregard for continuity of work scheduling continuous projects, because of the effort through a production system that is not intedifficult to maintain continuity in crew utilization. grated, as being major drawbacks of this approach. Similarly, Birrell (1980) also feels that cism of CPM networks and their application, is the CPM approach fails to properly consider the that they tend to be the central component of Proefficient use of construction resources and that the ject Management and that their emphasis on mannetwork technique does not provide a true model of the construction process. Other criticisms of workflow management and the creation and included the static nature of CPM programmes delivery of value (Howell & Koskela, 2000). For and the assumption of central control over the Project Management to be effective, the 'manageallocation of resources. In the opinion of Laufer ment-as-planning' approach currently being used and Tucker (1987), the major problem with con- and epitomised by the use of CPM networks, struction planning as a whole, relates to an over needs to be augmented by the "management-asemphasis on project scheduling (the "when") as organizing approach (Koskela & Howell, 2001). opposed to project planning (the "what", "how" & "who"), and that this problem is carried over to **Discussion** the system being used.

into developing CPM initially (Kelley & Walker, designed to be a method by which planning and scheduling were carried out as two separate funcusing a logic network diagram to show the interrelationships between discrete activities. Then, after by specialist subcontractors. both logic and resource constraints were considered, the time element was added to the process, specifically taking into account the productivity and availability of particular resources. Based on these basic principles, it would appear that some of these criticisms may not necessarily be appromost problems identified with the CPM approach, are more likely to be attributable to how it is actually used in practice as opposed to any fundamental problem with the concept, may be

Some construction projects contain multiple units wherein activities repeat from unit to unit much to do with the industry's familiarity with the and also some organizations are dealing with multiple repetitive construction projects. These prorequire schedules that ensure the uninterrupted usage of resources from an activity in one unit or project to a similar activity in the the most versatile planning method devised to next unit or project. It has been said that CPM cannot assure this requirement because only technical precedence and resource availability constraints are explicitly shown in CPM networks system) are also more abundant and sophisticated, (Ahuja & Thiruvengadam, 2004). However, even though other systems have been developed. Yamín and Harmelink (2001) argue that with the However familiarity with CPM should not deter incorporation of resources levelling/allocation Project Managers from seeking other techniques techniques, CPM schedules can improve the over- which are either simpler or more suitable for speall completion time and cost by affecting produc-

However, probably the most important critiaging and controlling activities neglects the issues

To consider these issues, it is necessary to When considering the issues and criticisms relatrevisit the original concepts and ideas that went ing to CPM, part of the problem may be due to an overall change in the nature of the construction 1959). When developed as a system, CPM was industry, from when CPM was originally developed (in the late 1950's)—when most construction companies had a construction workforce. In tions. Planning was carried out to identify and the years that followed, construction companies visualise the methodology and resources required moved away from having their own trade labour to complete the project as efficiently as possible, force (over which they had direct control)—to today's situation, where most work is carried out

Due to this, as well as changes in the allocation of risk on construction projects and the move to more adversarial contracts, CPM programmes were no longer just being used as tools to aid management in the control of construction activities on site, but became contract documents used to priate and that Jaafari's (1984) contention that determine the validity and extent of contractual claims (Jaafari, 1984; Laufer & Tucker, 2001)purpose for which they were not originally intended.

> Whilst there are conflicting views regarding its suitability in the literature, CPM obviously has its place and the extent of its use probably also has as system and the fact that it is what is taught in schools of construction management. Although no one method of production/project control is right for all situations, CPM is probably among date and that is why it is used in so many production/project situations. Software tools for CPM (which was originally designed as a computerised

cific projects or to meet the needs of specific management situations.

THE LINE-OF-BALANCE—LOB

The Line-of-Balance (LOB) was originally derived from the manufacturing industry and was developed by the U.S. Navy Department in 1942 for the programming and controlling of repetitive or one-off projects. It was later developed by Nation Building Agency (in UK) for repetitive housing projects, where a resource-oriented scheduling tool—that considered resources as the starting point—was considered to be more appropriate and realistic than one that was more activity-dominated. This method was later adapted to planning and project control (Lumsden, 1968), where resource productivity is considered to be of particular importance.

Fundamentals

Line-of-Balance proposes that activities should be planned within their production rhythms, in other words, the number of units that a crew can produce in a determined time unit. These rhythms are shown in a graph 'time x units' and it can represent the real production of units. The LOB helps the foreman of a production line, at anytime; to observe the progress of each activity by its ability to maintain a set rate of productivity. In many phases of its application many decisions have to be taken by the foreman such as: level of detachment in activities planning, crew size, production expected and achieved, production rhythm and learning, that result in the number of crew simultaneously on the site, their position/location; the direction of production and technologies available or able to be used (Mendes, 1999).

A common characteristic of Line-of-Balance techniques is the typical unit network. LOB is a variation of linear scheduling methods that allows the balancing of operations such that each activity is seen as being continuously performed, even though the work is carried out in various locations. The major benefit of the LOB methodology is that it provides production rate and duration information in the form of an easily interpreted graphics format (Figure 1 from Arditi et al. 2002).

Range of validity in prior literature

In their criticisms of the CPM approach, both Peer Discussion (1974) and Birrell (1980) put forward alternative planning methods based on the LOB approach. However, in terms of the limitations of the LOB method, Kavanagh (1985) indicated that this tech-

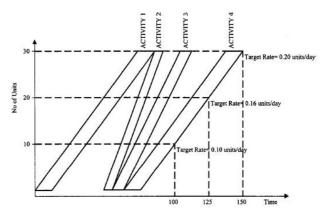


Figure 1: Line-of-Balance and production rate (Figure 1 in Arditi et al. 2002)

production processes and, therefore, does not transplant readily into a complex and unpredictable construction environment. Neale and Neale (1989) mentioned that LOB can show clearly only a limited amount of information and a limited degree of complexity, especially when using the technique to monitor process.

On the other hand, LOB has been successfully used as the principal scheduling tool in large construction companies in Finland, where it was used to improve the production flow in the projects involved (Soini et al., 2004). Soini et al. (2004) affirm that in their practical implementation of LOB and with the help of specific commercial software to do it, the benefits achieved included: less schedule risk, improvements in analyzing alternatives, reduced project durations, quick checking of schedule feasibility, real-time standardized reporting of progress to management and the ability to optimize control actions and actually get the sites under control. It should be noted however, that whilst the software identified utilises a modified LOB approach, it combines this with "well established integrated CPM methods" (DSS 2005).

Kenley (2004) provided the following description of a particular commercial software package that is based on a LOB approach:

"...a powerful management and control system, allowing rapid and early development of project schedules based on location-specific measures of the building. Control emerges through the hand-over of locations from one work package to another. The emphasis is on minimizing risk of disturbance by allowing buffers between activities".

To a large extent, LOB has mainly been used for projects where there is a large degree of repetition over a relatively small number of discrete activinique was designed to model simple repetitive ties—such as with multiple dwelling units of a

similar type or in the construction of roads, pipelines and the like. In these types of projects, the LOB's resource-centric/production-rate style is a particular advantage, as continuous monitoring is able to quickly identify when and where changes to estimated productivity occurred and allow remedial actions to be swiftly put in place. However, on more complex projects, the system's simplistic approach has been considered to limit the level of managerial and production control considered necessary for these types of projects. planning and control process that provides the best of both, whilst at the same time eliminating the deficiencies of either.

LAST PLANNER SYSTEM—LPS

The Last Planner System (LPS) was originally developed by Ballard and Howell in 1992. It is designed to increase reliability of planning as a mechanism to improve project performance.

Fundamentals

Last Planner adds a production control component from what 'should' be done to complete a project to the traditional project management system. Last Planner can be understood as a mechanism for transforming what SHOULD be done into what CAN be done, thus forming an inventory of subset of what 'should' be done 'can' be done, and ready work, from which Weekly Work Plans can a subset of what 'can' be done 'will' be done, then be formed. Including assignments on Weekly there is a high likelihood for what has been (foremen, squad bosses) to what they actually (Ballard 2000). WILL do (Ballard 2000).

The phase scheduling technique is used to Range of validity in prior literature develop a more detailed work plan that specifies the handoffs between the specialists involved in It has been implied in (Ballard & Howell 2002) that phase. These handoffs then become goals to that the LPS is valid in a situation where producbe achieved through Production Control. In other tion is directives-driven, rather than machinewords, it is tried to achieve each handoff between driven. A Danish study on the use of LPS in frame specialists specified in the most highly detailed erection (Madsen & Larsen 2002) did not find sigproject schedule. They also recommend using pull nificant benefits arising, in contrast to several techniques and team planning to develop schedules for each phase of work, from design through turnover. The phase schedules thus produced are explanation for the lack of benefits is plausibly based on targets and milestones from the APP and related to the range of validity of LPS covering provide a basis for lookahead planning. The lookahead has as its objectives to identify and eliminate constraints to achieve the milestones of the **Discussion** project, in a horizon that can be variable from four to eight weeks.

Team planning involves representatives of all organizations that do work within the phase. Typically, team members write on *sheets of paper brief descriptions of work they* must perform in order to release work to

others or work that must be completed by others to release work to them. They tape or stick those sheets on a wall in their expected sequence of performance. The first step of formalizing the planning and the phase schedule is to develop a logic network by moving and adjusting the sheets. The next step is to determine durations and see if there is any time left between the calculated start date and the possible start date' (Ballard & Howell 2003).

The purpose of phase scheduling is to produce a Recent software developments which combine plan for completing a phase of work that maxiboth LOB and CPM would appear to provide a mizes value generation and one that everyone involved understands and supports; to produce a plan from which schedule activities are drawn into the lookahead process to be exploded into operational detail and made ready for assignment in weekly work plans.

The weekly work planning process is built around promises. The agreed programme defines when tasks should be done and acts as a request to the supplier to do that task. The last planners only promise once they have clarified the conditions of satisfaction and if they are clear that the task can be done.

The LPS assumes that planning means selecting and deciding for a given time frame what 'will' be done. Recognize that because of resource constraints, not all 'can' be done, and accordingly, if a Work Plans is a commitment by the Last Planners planned (will) be successfully completed ('did')

other studies on the LPS on site. Frame erection being largely driven by the capacity of crane, the only directives driven production.

The LPS has two major focuses: short term planning and development of the social system on site. Where short term planning does not have a prominent role, say for lack of uncertainty or complexity, the method's usefulness is more limited. Also, where there is no considerable need or possibility for the development of the social system, say in a passed over. One aspect of this is the creation of a situation where the organization is very hierarchical or there are language problems, at least the applicability of the corresponding parts of this method is limited. Furthermore, as argued above, the production situations where the work is predominantly machine-driven fall outside the area of high validity of the LPS.

CRITICAL CHAIN

The basic idea underlying Critical Chain Project Management (CCPM) derives from the theory of constraints (TOC), developed by Goldratt (1997). TOC asserts that goal achievement for any system of dependent steps: in other words, the constraint. is limited by a constraint.

Fundamentals

Goldratt (1997) took this simple idea into the world of production with five focusing steps for system improvement:

- *Identify* the constraint;
- Exploit the constraint (do whatever is necessary to ensure the constraint works at full capacity):
- Subordinate everything else to the constraint (eliminate interferences with exploiting the constraint to achieve system throughput);
- Elevate the constraint (get more of the constraint);
- Do not let inertia keep you from doing the cycle again.

In production planning terms the system's constraint is the bottleneck. Goldratt (1997) argues that the main reason for project overrun is because of the misuse of the safety time created within the estimated times for each activity. The tendency is overestimate the times to give a reasonable degree of certainty of completion. The approach of TOC is to relocate the safety times in strategic positions. Time estimates may be reduced, but safety buffers of time at the end of the project are added. the critical path.

The first requirement is to ensure that preparations are made to start activities when they are

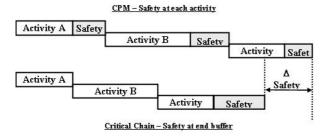


Figure. 2. Comparison between CPM and TOC with regard to safety time

resource buffer for activities on the critical path. The time of completion of ongoing activities is estimated, and the appropriate resources required for the subsequent activities are told to be available. The aim is that people know that when the time comes they must drop everything and work on the critical path. They are encouraged to start immediately, work only on the critical task and finish promptly. It is clear that is necessary to prevent multi-tasking is a crucially important aspect of project management that needs to be controlled (Rand, 2000).

The critical chain is defined as the longest chain To determine this, it is necessary to take into account any dependencies that might exist between activities because they require the same resource. If that is the case, they must be carried out sequentially rather than in parallel. This can be analyzed in the diagram shown in Figure 3.

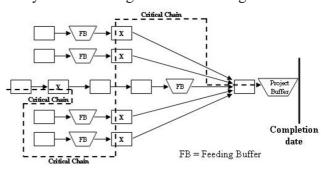


Figure 3. An example of critical chain (Goldratt, 1997).

Range of validity in prior literature

The Critical Chain method assumes that all task owners overestimate task duration by a certain safety factor, and that the duration of the actual execution of each task will expand to fill the time allotted. According with Raz et al. (2003) this assumption is plausible, but Critical Chain theorists fail to provide any supporting scientific evidence. And although the various types of buffers This will have the effect of reducing the length of play a key role in CCPM theory, there does not provide any specific or objective basis for determining the buffer size—which raises several problems. On the other hand, Jaafari (1984) indicated that insufficient buffers between dissimilar trades or crews were one of the main problems affecting the success of CPM.

> Regarding resource utilization, a cardinal rule of CCPM is that all resources should work on only one project activity at a time and turn in their result as soon as it is complete (Leach, 2000).

> Some good points of CCPM method, where it goes especially beyond the CPM oriented thinking, are (Raz et al., 2003):

- buffer sizes and placement with workers, how they might be administered. management, and sponsors;
- Considers resource availability;
- Focuses on the key tasks and resources;
- your schedule;
- Provides advance notice of upcoming work 'making do' kind of waste (Koskela, 2004). to critical resources;
- Does not split your attention among numer- FEASIBILITY OF INTRODUCING CONTEXT IN ous tasks.

Discussion

advantages. First, it is possible to use the maximum of the resources capacity. Second, it avoids that one 'path' will not become critical, like is vul- ity of introducing context in this way is somewhat nerable in the CPM method. The Critical Chain limited, as the proposed approaches as such may method also identifies three kinds of buffers: Pro- not be applicable in totality or applicable to the ject buffer, Feeding buffer and Resource buffer, totality of the project. which would appear to allow for the high level of uncertainty in activity duration estimates. Thus, more case studies using CCPM have to be done to **SITUATIONS** prove its validation.

Some researchers argue that is difficult handle According with Oxford English Dictionary, with crews' relocation in companies that have TYPOLOGY is "The study of classes with multi-projects and all of them are using Critical common characteristics; classification, especially Chain. This also happens in projects where the of human products, behaviour, characteristics, bottleneck is constantly changing. Furthermore, etc., according to type; the comparative analysis depending of the type of contract, it might be dif- of structural or other characteristics; a classifica-

• Accounts for duration uncertainty by making ficult to either explain or justify to the client the buffers explicit, sharing the knowledge of various buffers used throughout the project and

Once again, when it is suggested that the crews are encouraged to start immediately the work on the critical task, must take into account if all Constantly monitors the amount of buffer in resources required for the realization of the task are available, avoiding the already commented

THIS WAY

As the preceding discussion shows, it is possible to indicate appropriate context and range of valid-Working in all bottlenecks of the project has some ity for each production management method. However, the authors on methods only sparingly cover contextual issues. Furthermore, the feasibil-

TYPOLOGY OF PRODUCTION CONTROL

Table 1: Different Types of Projects (Based on Yamín & Harmelink, 2001)

Type of Project	Main Characteristics	Recommended (Authors) Production Control Methods
Linear and continuous projects (pipelines, railroads, tunnels, highways)	- Few activities	
	- Executed along a linear path/space	- LOB
	- Hard sequence logic	- Gantt/Bar Chart
	- Work continuity crucial for effective performance	
	- Final product a group of similar units	
Multiunit repetitive projects (housing complex, building)	- Same activities during all projects	- LOB
	- Balance between different activities achieved to reach objective production	- CPM
High-rise buildings	- Repetitive activities	- CPM
	- Large amount of activities	
	- Hard logic for some activities, soft for others	- LOB
	- Every floor considered a production unit	- LPS
One one-of-a-kind project (Industrial, bridge, complex projects)	- Extremely large numbers of activities	
	- Complex design	- CPM
	- Activities discrete in nature	- LPS
	- Crucial to keep project in critical path	
Simple project (of any kind)	- Relatively few activities	
	- Indicates only time dimension (when to start and end activities)	- Gantt/Bar Chart

for developing a production control typology, the following can be taken into consideration (Melles & Wamelink, 1997):

The point of view—this typology have focus primarily on distinguish between various types of production control situations. In other words, identify the kinds of construction existent.

overview of the production control methods and how they lead with each type of decision function.

The domain—the characteristics used to distinguish between the types of construction are number of activities, continuity, logic sequence, repetitively, and complexity. Here the kinds of contract and multi-projects control are not involved.

Regarding the 'point of view', Yamín & Harmelink (2001) have identified five main types of project in construction as well as their main characteristics. Their typology is very useful as a reference to find the most suitable method of production control and Table 1, adds to this by providing an indication of the most appropriate production control method under each situation.

FEASIBILITY OF INTRODUCING CONTEXT THROUGH THIS WAY

The use of ideal types of production situation is a pedagogically effective way of introducing contextual issues into consideration. However, there are limitations. Rarely does a real project fit exactly into an ideal type, and often it may be of mixed type, with different parts of the project belonging to different ideal types.

DECISION FUNCTIONS IN CONSTRUCTION

Bertrand et al. (1990) developed an approach to do Production Control in manufacturing industry that is feasible to transport to the construction industry. It is based in four main decision functions. Each one corresponds to one hierarchical level of decision-making. The highest one is the 'Aggregate Production Planning' that in construction can be associates with the Programme. Based upon a number of historical databases a high-level plan is developed to schedule the utilization of the production resources capacities for the medium to long term.

Other decision function is the 'Material Coordination' that involves making decisions concerning the flow of materials. The 'material coordination' decision function is authorized to make delivery agreements with clients (order

tion or analysis of this kind". In the methodology acceptance). The planned production volume from 'aggregate production planning' is specified in work orders based upon the tasks to be made, the points in time and the quantities required. Based upon the assigned due dates, the 'material coordination' function can then determine the proper sequence for executing the work.

The 'Work Load Control' is linked with the use The objective—the typology should provide an of production capacity. In other words, 'work load control' specifies the degrees of freedom and the restrictions which need to be taken into account by the material coordination function. This decision function ensures that the expected capacity loading percentage for the available resource capacities does not exceed the levels determined by the crews (production units).

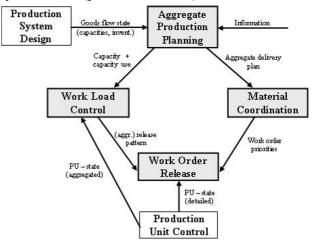


Figure 4: Total goods flow structure adapted from Bertrand et al. (1990)

The lowest level of decision-making is the 'Work Order Release'. At this level, the sequence of work orders determined by the material coordination function is not necessary the most desirable, from the perspective of production unit control. New information may become available, on the basis of which a different sequence may be desired. However, the decisions made at the 'work order release' level will determine which work orders can be produced, when new information about the availability of materials or resources capacities is provided (Melles and Wamelink, 1997).

FEASIBILITY OF INTRODUCING CONTEXT THROUGH THIS WAY

It is possible to introduce context through the decision functions. The four levels of decisionmaking are applicable to the totality of the project. But for that, a clear definition of task and process is needed as well as the project has to be this updown hierarchical level structure. Apart from these two requirements all project types can be fitted into this framework. However, we probably

Decision Function	Involved with	Recommended approaches for each Decision Function
Aggregate Production Planning	Master Programme	Critical Path Method—CPM Line-of Balance—LOB
Material Coordination	Basic flow of production materials	Line-of Balance—LOB Material Requirements Planning—MRP
Work Load Control	Use of production capacity	Critical Chain—CCPM
Work Order Release	Which tasks can be started	Last Planner System [™] –LPS Command & Control

Table 2: Interpretation of the Decision Functions in construction

cannot use this for the whole system of construction⁴.

Thus, we can assume that each decision function might have a context of its own which can be tion units (crews) and identifies which tasks can taken as a basis. This means that we should set up be started. As the Last Planner System acts the decision functions according to their respec- exactly in these points its use is strongly recomtive contexts (Missbauer 2002; Portougal and mended. This level is also responsible to give a Robb 2000). This invites two questions: Do the feedback to the upper levels of decision functions, different decision functions really have different contexts? How do we ensure that the decision planning', supplying a complete control of the functions, as realized, match with each other?

Regarding the first question, examples may be of procedure is applicable. given on contextual issues that touch in practice strongly one (or two) decision function(s) only. decision functions and with what each one are For example, the attitudes, behaviour and linguistic skills of the workforce relate mostly to work order release. In turn, the lack of storage space CONCLUSIONS relates to material coordination.

sibility of mismatch exists.

How could the decision functions be contextually used in the construction industry?

First of all the 'aggregate production planning' has to be elaborated. As it leads with the Master introduced for each part separately, however Programme the most suitable Production Planning and Control method could be chosen accord- findings invite further research regarding contexing to the type of the project. In practice, either tual issues in production management. CPM or LOB is applicable at this level.

Based on the 'aggregate production planning' a **REFERENCES** rough idea of the basic flow of production materials can be drafted. Here the 'material coordina- Ahuja, V. Thiruvengadam, V. (2004). Project tion' decision function is involved and where the basic choices are between Materials Requirement Planning (MRP) or LOB based planning approach time the use of production capacity has to be analyzed (work load control) and the Critical Chain method might be useful for this.

At lower levels of the Production Control decision hierarchy, the 'work order release' planning requires anticipation the reaction of the produc-'material coordination' and 'aggregate production project. In some cases, command and control type

To resume, on the Table 2 are presented the four involved in production Control.

Regarding the second question, we contend that It would be wrong to say that context has been the decision functions are relatively independent, largely neglected in the production management which allows choices to be made, even if the pos- literature—but it has been sparingly and unsystematically treated, and there is no coherent body of knowledge related to it. The analyses made pinpoint that a comprehensive model of production management is needed, where context could be trying to maintain the integrity of the system. This

scheduling and monitoring: current research status. Construction and Innovation, 4(1) 19– 31.

and between pushing and pulling. In the same Arditi, D.; Tokdemir, O.B.; Suh, K. (2002). Challenges in Line-of-Balance Scheduling. Journal of Construction Engineering and Management. 128(6) December, 2002.

Vries et al. (1999) tried to transfer these concepts into a health care production system but difficulties were encountered. They pinpointed as the main causes of failure 'the unclear definition of concepts as products and process, in combination with the high variability in practice between specialists and the strong orientation on the medical profile of the patient, do not allow the straightforward application of the standard production control concepts'.

- production is construction". IGLC-6. Sixth International Group for Lean Construction Conference Proceedings.
- Ballard, G. (2000). "The last planner system of production control". PhD. Thesis. Falculty of Madsen, M. M. and Larsen, M. (2002). TrimByg-Engineering of The University of Birmingham, UK.
- Ballard, G.; Howell, G. 2003. An update on last planner. 11th Annual Conference on Lean Melles, B.; and Wamelink, J.W.F. (1997). Pro-Construction, IGLC, Blacksburg, Virginia -United States.
- Bertrand, J.W.M.; Wortmann, J.C.; Wijngaard, J. (1990). "Production control: a structural and Netherlands. pp. 322.
- Birrell, G.S. 1980, "Construction Planning— Beyond the Critical Path". Journal of the Concan Society of Civil Engineers, 106 (CO3) Sept. 1980.
- Chenhall. R. H. (2003). "Management control systems design within its organizational contex: findings from contingency based research and directions for the future". Accounting, Organization and Society, 28 127–168. Pergamon.
- Goldartt, E.H. (1997). Critical chain. Great Barrington, MA: North River Press.
- Howell, G.; Koskela, L. (2000). "Reforming Pro-Rand, G.K. (2000). "Critical chain: the theory of ject Management: The Role of Lean Construction". 8th Annual Conference on Lean Construction, IGLC. Brighton, UK.
- Jaafari, A. 1984. "Criticism of CPM for Project Raz, T., Barnes, R. and Dvir, D. (2003). "A criti-Planning Analysis". Journal of Construction Engineering and Management. 110(2), 222-
- Kavanagh, D. P. 1985. SIREN: a repetitive construction simulation model. Journal of Construction Engineering and Management ASCE, 111(3) 308–323.
- Kelley, J. E. and Walker, M. R. (1959). Critical-Path Planning and Scheduling. *Proceedings of* Vries, G., Bertrand, J.W.M. and Vissers, J.M.H. the Eastern Joint Computer Conference, Boston, MA, 16, 160–172.
- Kenley, R. (2004). "Project micromanagement: work flow". 12th Annual Conference on Lean Construction, IGLC, Denmark.
- Koskela, L.; Howell, G. (2002). "The Underlying Theory of Project Management is Obsolete". of the PMIProceedings Conference. 293-302.
- Koskela, L. (2004. "Making do—the eighth category of waste". 12th Annual Conference on Lean Construction, IGLC, Denmark.

- Ballard, G. & Howell, G. (1998). "What kind of Leach, L.P. (2000). The wiley guide to managing project—critical chain project management Chapter 13. Boston: Artech House. 805–829.
 - Lumsden, P. (1968). The line of balance Method. Oxford: Pergamon Press.
 - Et produktivitetsfremmende konsept til byggeriet. Eksamensprojekt ved BYG DTU, Afdeling for byggledelse. p13.
 - duction control in construction: different approaches to control, use of information and automated data processing. Delftse Universitaire Pers. The Netherlands. pp. 318.
 - design oriented approach". Elsevier—The Mendes, R. (1999). Programação na construção de edifícios de míltiplos pavimentos. Doctoral Thesis. Universidade Federal de Santa Catarina PPGEP. Florianópolis Brazil.
 - struction Division, Proceedings of the Ameri- Missbauer, H. (2002). "Aggregate order release planning for time-varying demand". Interna*tional Journal of Production Research.* **40**(3). 699-718.
 - Peer, S. (1974). "Network Analysis and Construction Planning". Journal of the Construction Division, Proceedings of the American Society of Civil Engineers, 100(CO3), September.
 - Portougal, V. and Robb, D.J. (2000). "Production scheduling theory: just where is it applicable?" *Interfaces* **30** (6). 64-76.
 - constraints applied to project management." International Journal of the Project Management. 18, 173–177. Pergamon.
 - cal look at critical chain project management". Project Management Journal. December. 24–32.
 - Soini, M.; Leskela, I.; Seppanen, O. 2004. "Implementation of line-of-balance based scheduling and project control system in a large construction company". 12th Annual Conference on Lean Construction, IGLC, Denmark.
 - (1999). "Design requirements for health care production control systems." Production Planning & Control. 10(6). 559–569.
 - practical site planning and management of Yamín, R.A. and Harmelink, D.J. (2001). "Comparison of linear scheduling model (LSM) and critical path method (CPM)." Journal of Construction Engineering and Management *ASCE*, **127**(5), September/October. 374–381.
 - Research Yi, K.J., Lee, H. and Choi, Y. K. (2002). "Network creation and development for repetitiveunit projects." Journal of Construction Engineering and Management ASCE, 128(3), June, 257-264.